REU Project: Quantum Machine Learning for Dysarthric Speech Detection

David McComas

Glen Uehara, Dr. Andreas Spanias

School of ECEE at Arizona State University

Funded by NSF CISE award 1659871



- Statement of Problem
- Previous related research
- Proposed solution
- Preprocessing
- Spectrogram Comparison
- Results
- Conclusions/ Next steps
- References (and Questions)

Problem

- Chronic Traumatic Encephalopathy (CTE) is an acquired brain injury that triggers violent behavior
- Currently, CTE can only be diagnosed post-mortem
- Individuals suffering from CTE and their loved ones would greatly benefit from treatment
- CTE is most common in physical contact athletes and military veterans
- Question: is it possible to identify CTE pre-mortem using machine learning? How does Quantum Machine Learning compare to the classical model?

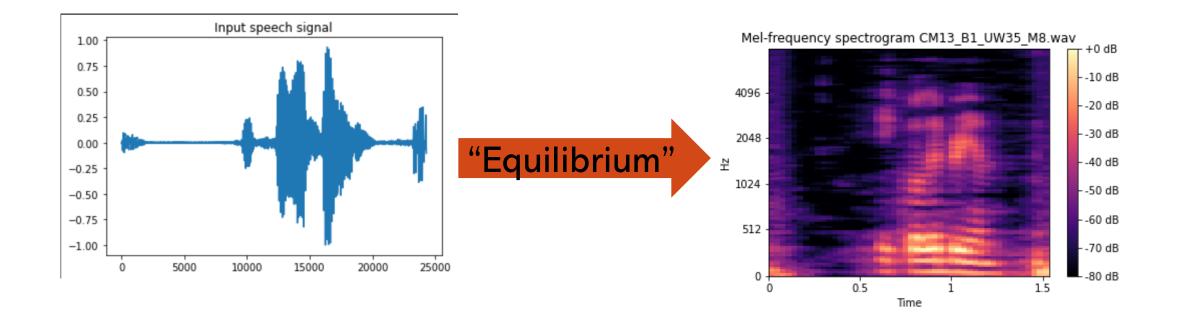
Proposed solution (to identifying CTE pre-mortem)

In a sample of 66 CTE brains (identified post-mortem), 64% were from individuals who had acquired language impairments (Stern et al., 2013)

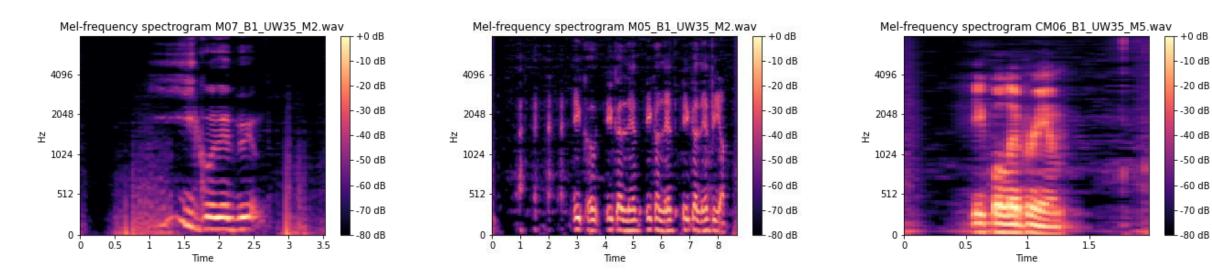
- Using audio samples of 26 speakers, teach machine to discriminate between control and dysarthric speech, as a proof of concept for identifying CTE through speech
- Fine-tune a CNN (PyTorch Squeezenet) to identify dysarthric speech samples of the word "equilibrium"
- Create a Quantum Binary Classifier and compare results with the classical model

Database: UASpeech (Hasegawa-Johnson UIUC)

Preprocessing



Spectrogram Comparison of Dysarthric vs Control participants speaking the word "Equilibrium"

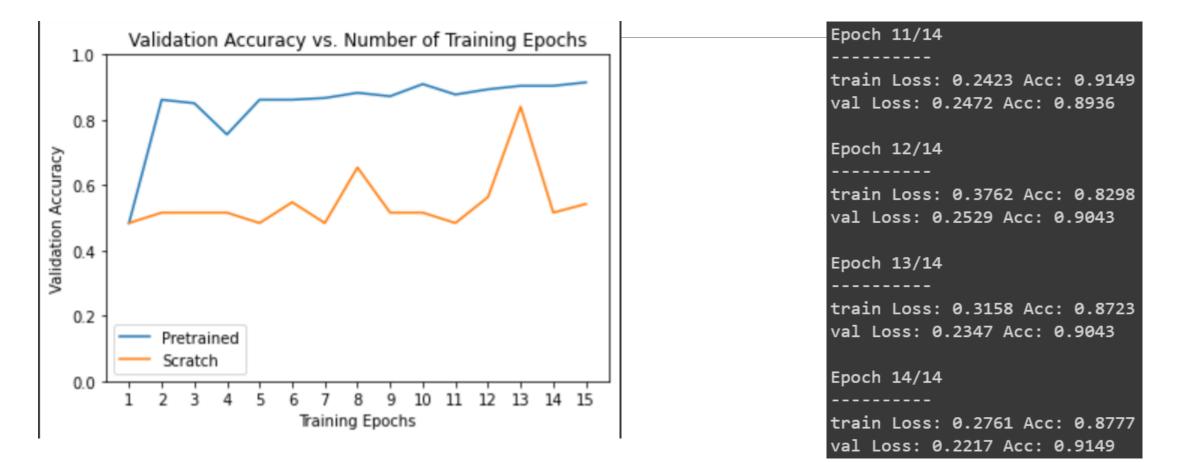


Dysarthric Male Voice

Dysarthric Male Voice

Healthy Control Male Voice

Results



Best val Acc: 0.914894 Best loss: 0.2217

Conclusion/Next steps

Conclusion

- Proof of concept is successful, with a val accuracy of ~91.5%
- Segmentation code was unsuccessful
- Time Constraint: No Quantum comparison

Next Steps

- Test larger vocabulary
- Create operating segmentation code
- Test speech samples of individuals diagnosed with CTE
- Build quantum model for comparison

References

References

Amin, J., Sharif, M., Gul, N., Kadry, S., & Chakraborty, C. (2021). Quantum Machine Learning Architecture for COVID-19 classification based on synthetic data generation using conditional adversarial neural network. *Cognitive Computation*. https://doi.org/10.1007/s12559-021-09926-6

Berisha, V., Liss, J., Huston, T., Wisler, A., Jiao, Y., & Eig, J. (2017). Float like a butterfly sting like a bee: Changes in speech preceded parkinsonism diagnosis for Muhammad Ali. Interspeech 2017.

https://doi.org/10.21437/interspeech.2017-25

Berisha, V., Wang, S., LaCross, A., Liss, J., & Garcia-Filion, P. (2017). Longitudinal changes in linguistic complexity among professional football players. Brain and Language, 169, 57–63.

https://doi.org/10.1016/j.bandl.2017.02.003

Finetuning torchvision models. Finetuning Torchvision Models - PyTorch Tutorials 1.2.0 documentation. (n.d.). Retrieved August 5, 2022, from https://pytorch.org/tutorials/beginner/finetuning_torchvision_models_tutorial.html

Fletcher, A. R., Wisler, A. A., McAuliffe, M. J., Lansford, K. L., & Liss, J. M. (2017). Predicting intelligibility gains in dysarthria through automated speech feature analysis. *Journal of Speech, Language, and Hearing Research*,

60(11), 3058-3068. https://doi.org/10.1044/2017_jslhr-s-16-0453

Joshy, A. A., & Rajan, R. (2021). Automated Dysarthria Severity Classification using Deep learning frameworks. 2020 28th European Signal Processing Conference (EUSIPCO).

https://doi.org/10.23919/eusipco47968.2020.9287741

Lansford, K. L., & Liss, J. M. (2014). Vowel acoustics in dysarthria: Speech disorder diagnosis and classification. *Journal of Speech, Language, and Hearing Research*, 57(1), 57–67. https://doi.org/10.1044/1092-4388(2013/12-0262)

Sevitz, J. S., Kiefer, B. R., Huber, J. E., & Troche, M. S. (2021). Obtaining objective clinical measures during telehealth evaluations of Dysarthria. *American Journal of Speech-Language Pathology*, 30(2), 503–516. https://doi.org/10.1044/2020_ajslp-20-00243